Visual Object Recognition Computational Models and Neurophysiological Mechanisms Neurobiology 130/230. Harvard College/GSAS 78454

Web site: http://tinyurl.com/visionclass

→ Class notes, Class slides, Readings Assignments

Location: Biolabs 2062

Time: Mondays 03:00 – 05:00

Lectures:

Faculty: Gabriel Kreiman and invited guests

TA: Emma Giles

Contact information:

Gabriel Kreiman Emma Giles

gabriel.kreiman@tch.harvard.edu emmagiles@g.harvard.edu

617-919-2530

Office Hours: After Class. Mondays 5pm, or by appointment

Visual Object Recognition Computational Models and Neurophysiological Mechanisms Neurobiology 230. Harvard College/GSAS 78454

```
Class 1 [09/10/2018]. Introduction to pattern recognition [Kreiman]
```

Class 2 [09/17/2018]. Why is vision difficult? Natural image statistics. The retina. [Kreiman]

Class 3 [09/24/2018]. Lesions and neurological studies [Kreiman].

Class 4 [10/01/2018]. Psychophysics of visual object recognition [Sarit Szpiro]

October 8: University Holiday

Class 5 [10/15/2018]. Primary visual cortex [Hartmann]

Class 6 [10/22/2018]. Adventures into terra incognita [Frederico Azevedo]

Class 7 [10/29/2018]. High-level visual cognition [Diego Mendoza-Haliday]

Class 8 [11/05/2018]. Correlation and causality. Electrical stimulation in visual cortex [Kreiman]

Class 9 [11/12/2018]. Visual consciousness [Kreiman]

Class 10 [11/19/2018]. Computational models of neurons and neural networks. [Kreiman]

Class 11 [11/26/2018]. Computer vision. Artificial Intelligence in Visual Cognition [Bill Lotter]

Class 12 [12/03/2018]. The operating system for vision. [Xavier Boix]

FINAL EXAM, PAPER DUE 12/13/2018. No extensions.

Psychophysics: The study of the dependencies of psychological experiences upon the physical stimuli that generate them

Basic measures:

- Reaction time The time taken by subjects to perform a task or make a judgment can give an indication (or at least an upper bound) of how long the necessary psychological (and hence neural) processing takes.
- Performance Often inversely related to reaction time. There are techniques for mitigating response biases.
- Threshold Stimuli can be varied to determine the threshold for detection, discrimination, or some more complex psychological phenomenon.

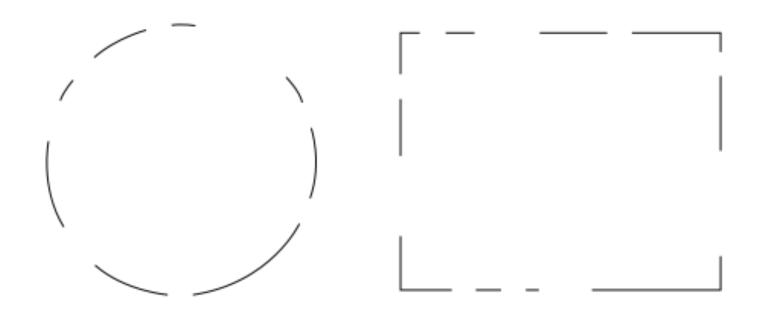
- What are the theories / evidence / questions driving the motivation behind some psychophysics experiments of visual recognition?
 - Atoms of recognition
 - Gestalt (whole vs sum of the parts)
 - Context
 - Tolerance and Invariance to image transformations
 - Fundamental properties of visual system (e.g. speed)

Gestalt laws of grouping

Basic phenomenological constraints


- Law of Closure The mind may experience elements it does not perceive through sensation, in order to complete a regular figure (that is, to increase regularity).
- Law of Similarity The mind groups similar elements into collective entities or totalities. This similarity might depend on relationships of form, color, size, or brightness.
- Law of Proximity Spatial or temporal proximity of elements may induce the mind to perceive a collective or totality.
- Law of Symmetry (Figure ground relationships)— Symmetrical images are perceived collectively, even in spite of distance.
- Law of Continuity The mind continues visual, auditory, and kinetic patterns.
- Law of Common Fate Elements with the same moving direction are perceived as a collective or unit.

Law of closure: perceiving objects as whole even if they are not complete




The mind may experience elements it does not perceive through sensation, in order to complete a regular figure (that is, to increase regularity)

Law of closure: perceiving objects as whole even if they are not complete




The mind may experience elements it does not perceive through sensation, in order to complete a regular figure (that is, to increase regularity)

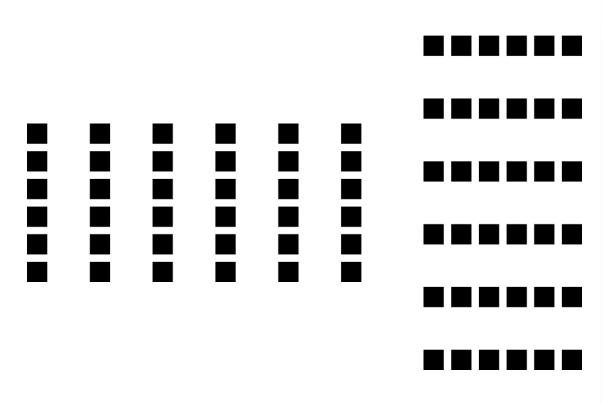
Law of similarity



The mind groups similar elements into collective entities or totalities. This similarity might depend on relationships of form, color, size, or brightness



Law of proximity





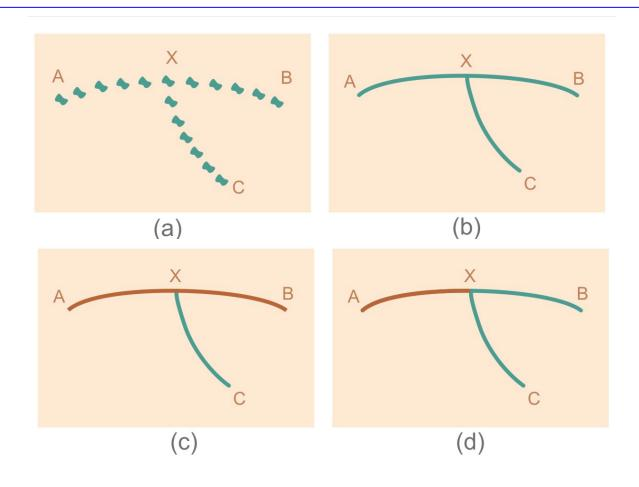
•Spatial or temporal proximity of elements may induce the mind to perceive a collective or totality.

Law of symmetry

http://isle.hanover.edu/Ch05Object/Ch05SymmetryLaw.html

•The Law of Symmetry is the gestalt grouping law that states that elements that are symmetrical to each other tend to be perceived as a unified group

Law of continuity



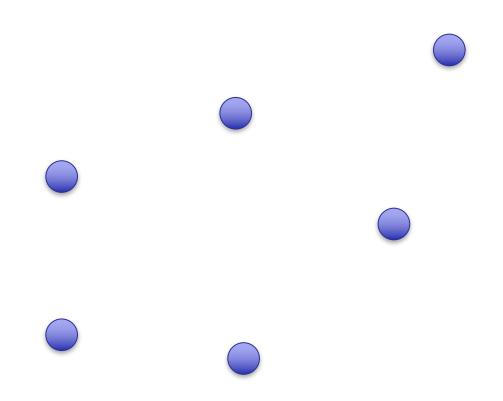
The mind continues visual, auditory, and kinetic patterns

Law of continuity




The mind continues visual, auditory, and kinetic patterns

Law of common fate

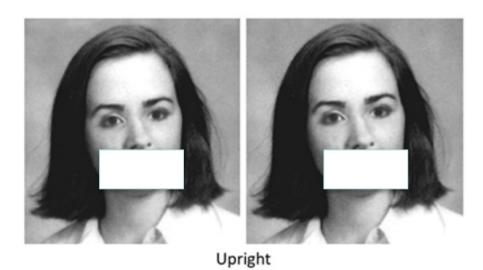


MIRCs Minimal Recognizable Configurations




Holistic representation of faces

C Part-whole illusion



McKone et al, Frontiers in Psychology, 2013

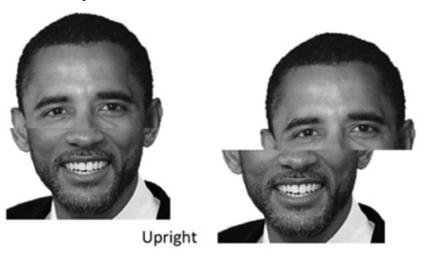
Holistic representation of faces



McKone et al, Frontiers in Psychology, 2013


Holistic representation of faces

Composite illusion



McKone et al, Frontiers in Psychology, 2013

Beyond pixels – Context matters





Tolerance to image transformations

Scale

Position

Rotation (2D)

Rotation (3D) – viewpoint

Color

Illumination

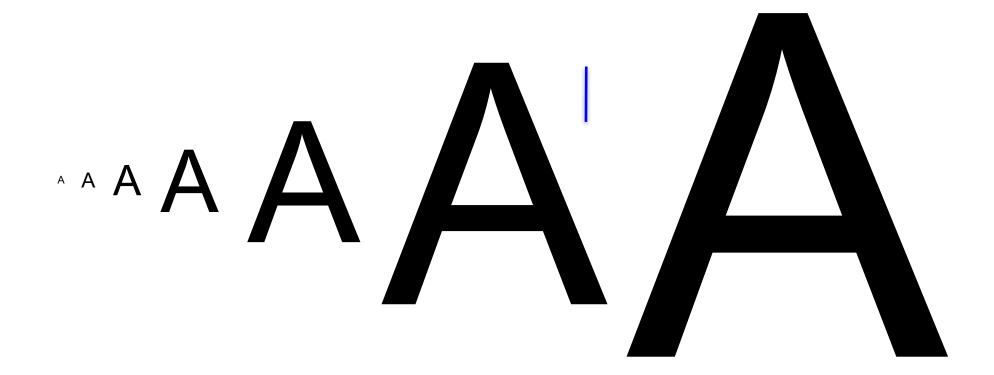
Cues

Clutter

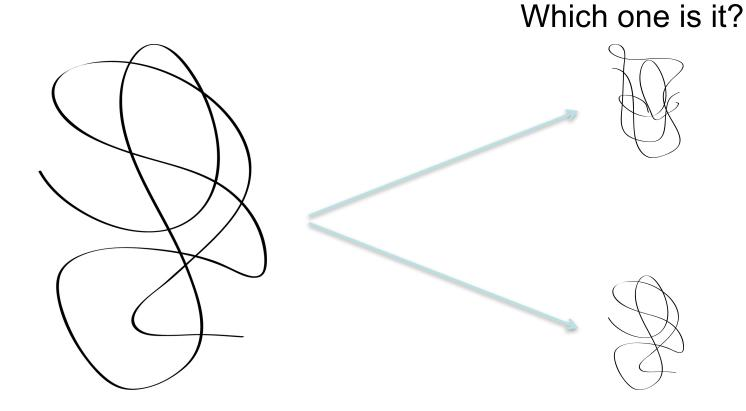
Occlusion

Other non-rigid transformations (aging, expressions, etc)

Scale tolerance




One-shot learning for scale tolerance



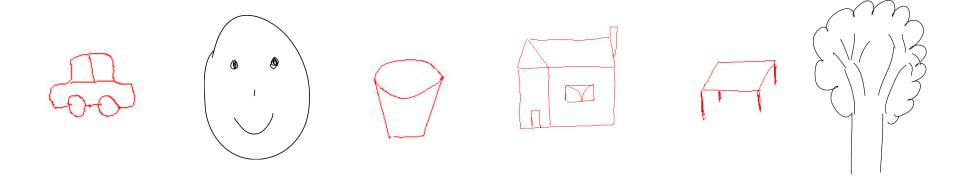
Position tolerance

```
bd db bd bd
```

Tolerance to viewpoint and illumination changes



Recognition from minimal features




Recognition of caricatures











Images: Hanoch Piven

Visual recognition depends on experience







Recognition of images flashed for ~100 ms (demo)



Visual recognition can be extremely fast

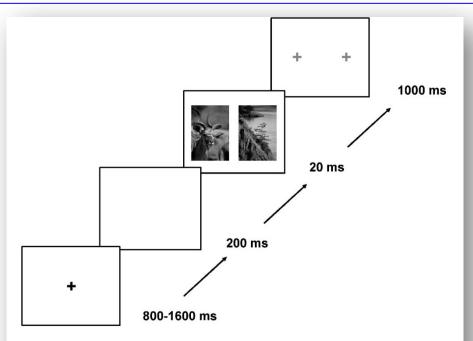


Fig. 1. Choice saccade task. After a pseudo-random fixation period, a blank screen (gap period) for 200 ms preceded the simultaneous presentation of two natural scenes in the left and right hemifields (20 ms). The images were followed by two grey fixation crosses indicating the saccade landing positions.

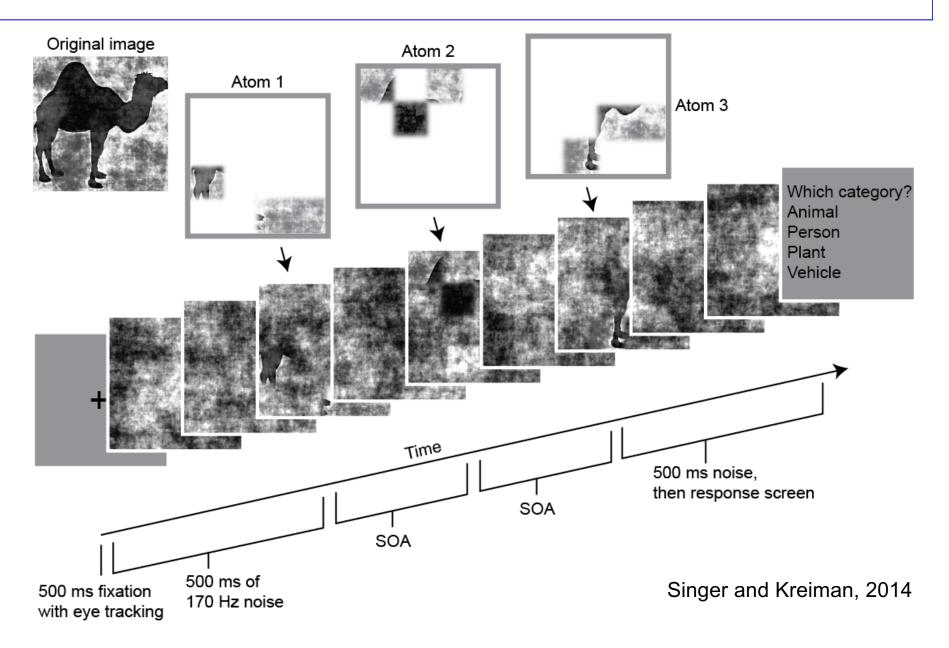
Table 1 Summary of behavioural results. Participant numbers correspond to those in Fig. 4

Subject	N	Accuracy (%)	Median RT (ms)	Min RT (ms)	Mean start (ms)
1	682	96.3	227	130	143
2	774	93.3	200	130	136
3	726	81.8	201	130	129
4	563	80.1	191	120	126
5	672	86.6	159	130	133
6	675	86.1	224	150	143
7	574	90.2	204	140	129
8	653	94.0	213	150	147
9	694	96.7	251	180	200
10	534	89.7	236	180	124
11	739	90.0	253	190	205
12	652	96.6	276	200	235
13	703	95.0	238	160	173
14	769	98.7	301	230	251
15	529	77.1	233	160	235
All	8998	90.1	228	120	140

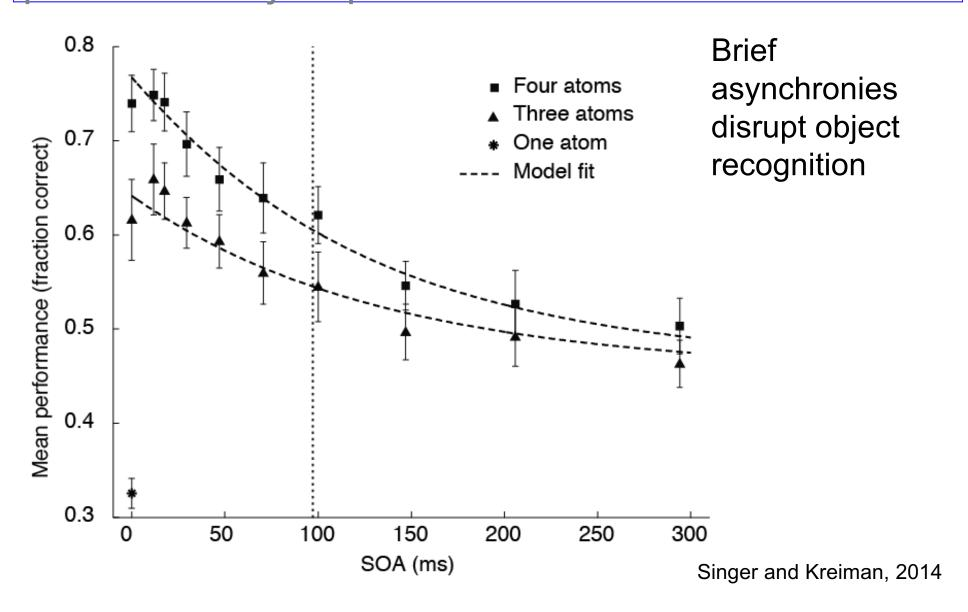
The second column of this table indicates the total number of trials per participant (see Section 2 for details). Columns 3–5 give the mean accuracy, median and minimum reaction time values for each participant shown in Figs. 3B and C. The last column indicates the onset latency of the mean eye trace for each participant (see Fig. 5).

Kirchner, H., & Thorpe, S. J. (2006). Ultra-rapid object detection with saccadic eye movements: visual processing speed revisited. Vision Res, 46(11), 1762-1776.

Is information integrated over time?



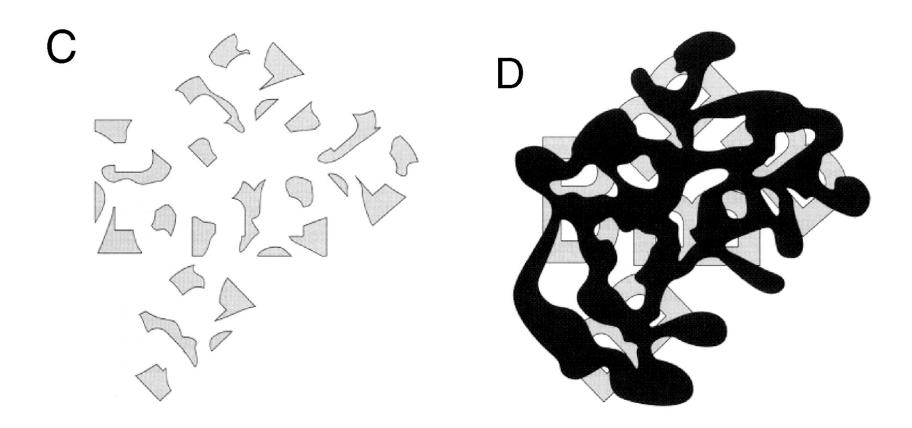
Rapid decay in recognition of asynchronously presented object parts




The visual system has a very large capacity




Occlusion




Pattern completion: Objects can be recognized from partial information



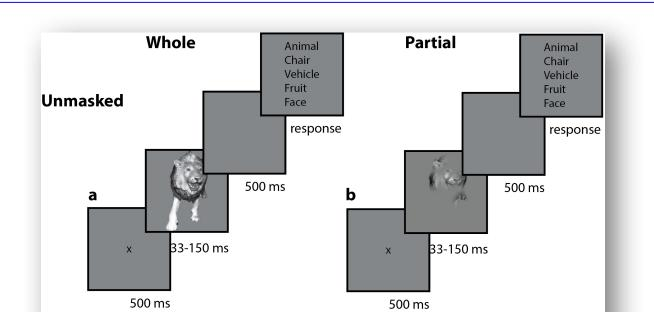
Amodal completion



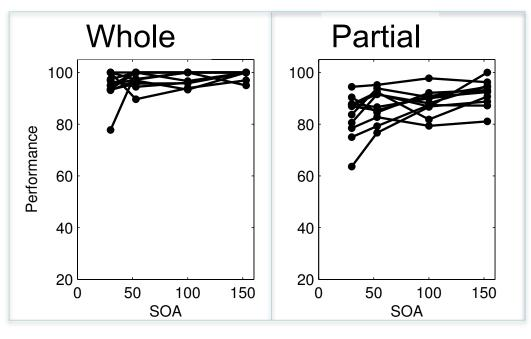
Object recognition from partial information

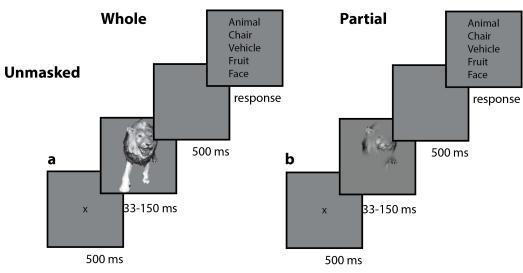


Object completion task

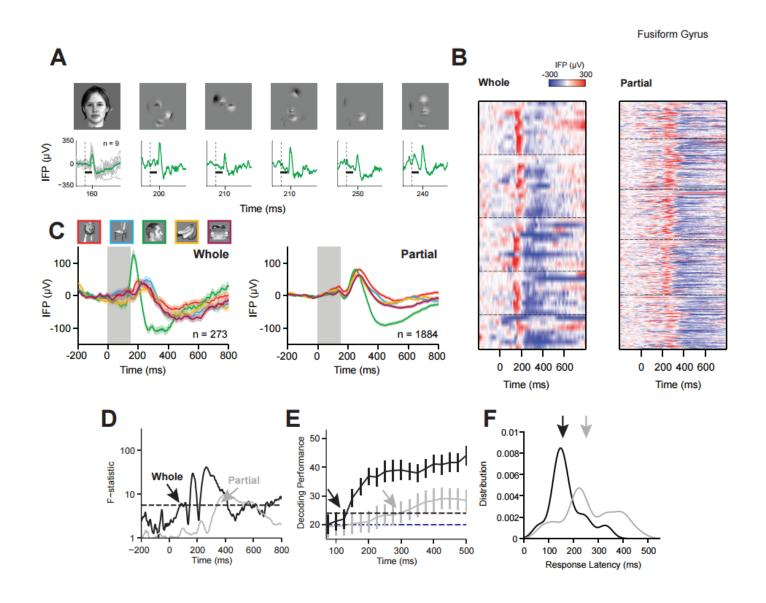


Object completion (unmasked condition)







Partial Information induces latencies



Backward masking





Doubles?







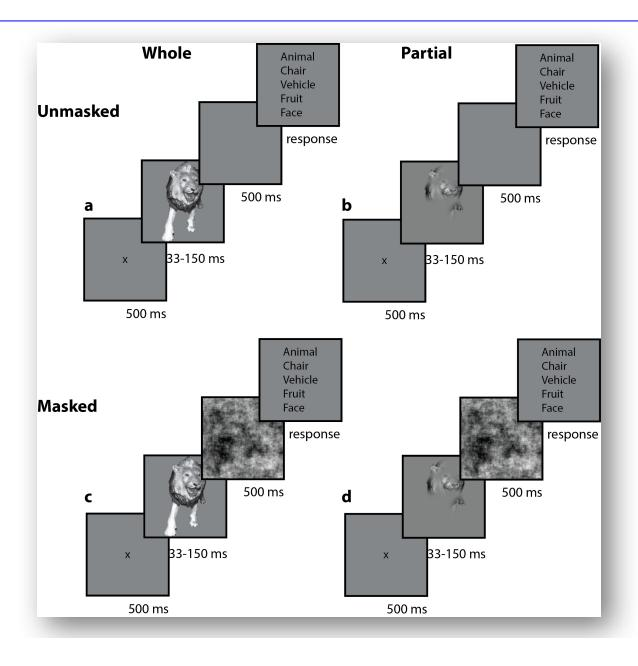






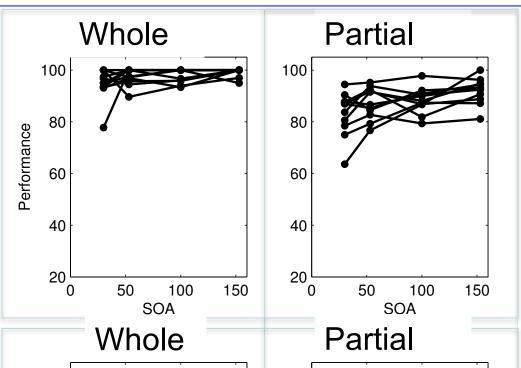


Object completion task (masking)

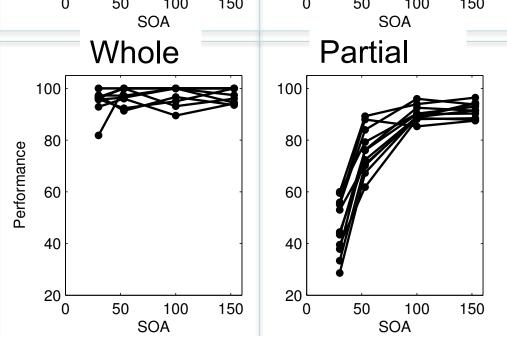


Object completion (unmasked condition)

Unmasked



Masked



Further reading

- Regan, D. Human Perception of Objects (2000). Sinauer Associates. Sunderland, Massachusets.
- Frisby, JP and Stone JV. Seeing (2010). MIT Press. Cambridge, Massachusetts.

Original articles cited in class (see lecture notes for complete list)

- Potter, MC (1969) Recognition memory for a rapid sequence of pictures. Journal of Experimental Psychology 81:10-15.
- Kirchner, H., & Thorpe, S. J. (2006). Ultra-rapid object detection with saccadic eye movements: visual processing speed revisited. Vision Res, 46(11), 1762-1776.
- Brady, T. F., Konkle, T., Alvarez, G. A., & Oliva, A. (2008). Visual long-term memory has a massive storage capacity for object details. Proc Natl Acad Sci U S A, 105(38), 14325-14329
- Mooney CM. (1957). Age in the development of closure ability in children. Canadian Journal of Psychology 11: 219-226
- McKone et al, Frontiers in Psychology, 2013
- Singer and Kreiman (2014). Short temporal asynchrony disrupts visual object recognition. Journal of Vision 12:14.
- Tang, H., et al. (2014). "Spatiotemporal dynamics underlying object completion in human ventral visual cortex." Neuron 83: 736-748.
- Tang, H., et al. (2014). "A role for recurrent processing in object completion: neurophysiological, psychophysical and computational evidence." CBMM Memo(9).